

A restricted nonlinear framework for studying wall turbulence

Dennice F. Gayme

Collaborators:

Bassam Bamieh, John C. Doyle, Brian Farrell, Petros Ioannou, Mihailo Jovanović, Binh Lieu, Beverley McKeon, Charles Meneveau, Antonis Papachristodoulou, Vaughan Thomas

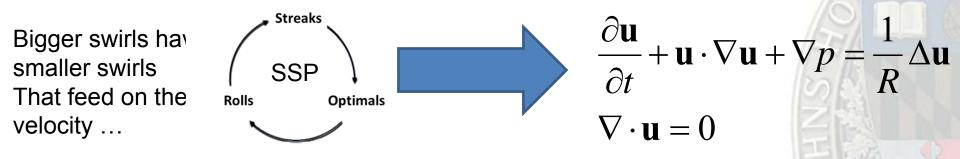
Partial support from the NSF is gratefully acknowledged

Template courtesy of Rajat Mittal

Context: A word about models

All models are wrong but some models are useful! Attributed to George Box

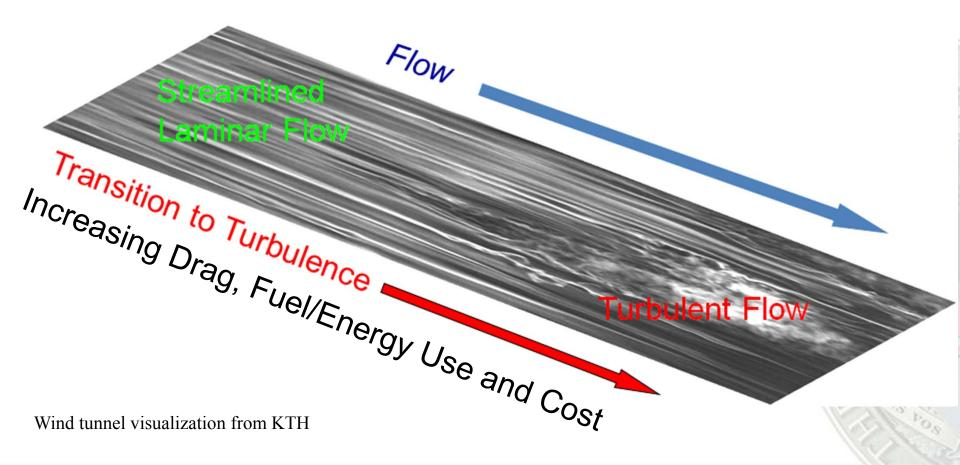
 Utility of a particular model is determined by the information one is seeking with its use



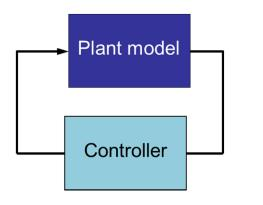
 Key: know what you want/expect from the model and understand its limitations

Motivation

 Models that can be used to inform flow control strategies for reducing skin friction drag in wall- turbulence applications

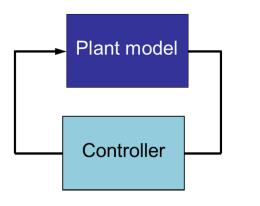


The flow control problem



- Select plant model that captures the important spatial and temporal interactions that lead to skin friction drag
- 2. Design a controller that can actuate at appropriate spatial and temporal scales

The flow control problem

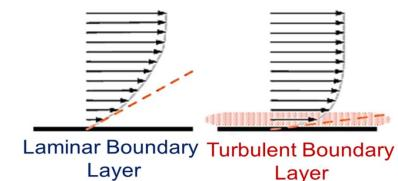


- Select plant model that captures the important spatial and temporal interactions that lead to skin friction drag
- 2. Design a controller that can actuate at appropriate spatial and temporal scales



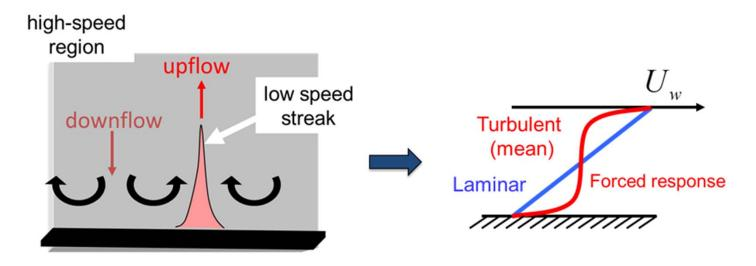
Wind tunnel visualization from KTH

Need to capture the relevant dynamics accurately!



Approach: Isolate the key physics

1. Momentum transfer leading to turbulent mean velocity profile

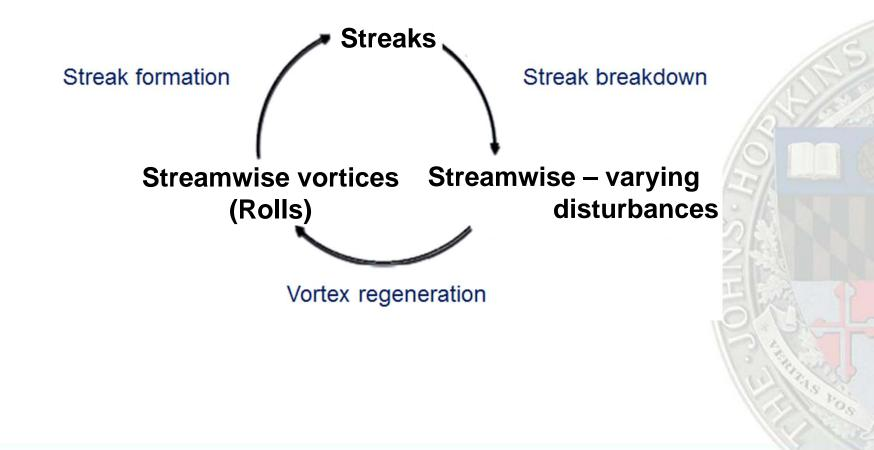


"Science begins by asking simple questions about complex phenomena, but advances by asking more penetrating questions about simpler systems, whose solution could be obtained with rigor and explained with clarity."

Stanley Corrsin

Approach: Isolate the key physics

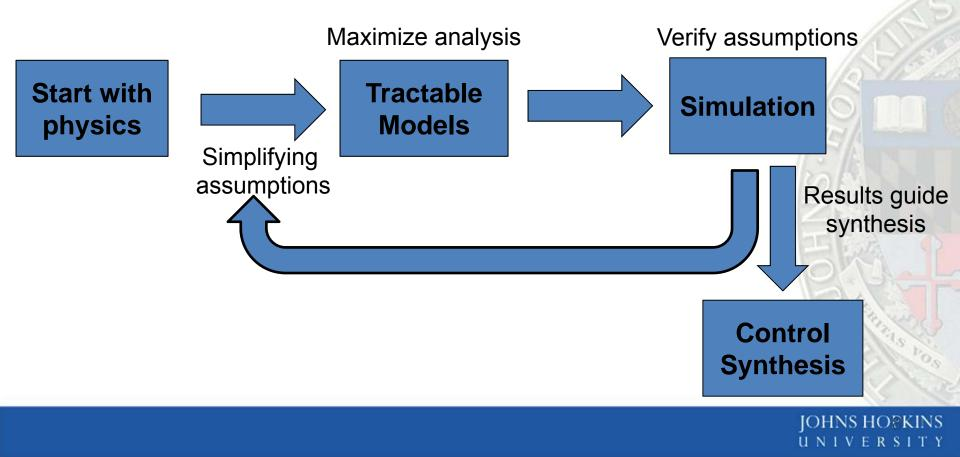
2. The dynamics that maintain the turbulent state





Isolate the key physics

- Want an analytical model
- Most comprehensive one available is Navier Stokes
 - Not analytically tractable
 - Full DNS is Reynold number limited



Selecting a modeling framework

- Many previous analyses of linearized Navier Stokes [e.g. Bamieh, Cossu, Farrell, Jiménez, Jovanović, Kim, Henningson, Ioannou, McKeon, Schmid, Sharma, Reddy, Trefethen...]
- · Analysis of linear energy growth particularly successful

[e.g. Butler & Farrell 92, Farrell & Ioannou 93, Bamieh & Dahleh 01, Jovanović & Bamieh 04, 05]

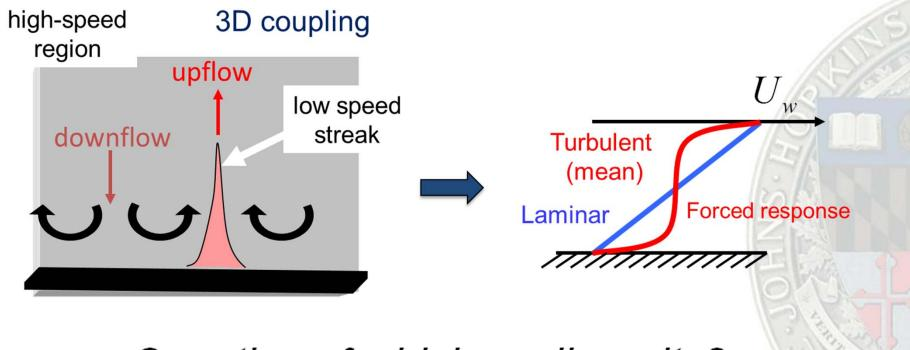
$$d(k_x, y, k_z, t) \longrightarrow LNS \longrightarrow \mathbf{u}(k_x, y, k_z, t)$$

- Identified initial conditions that exhibit maximum growth
- Identified most energetic structures
- Linear mechanisms tied to the maintenance of turbulence

[Kim & Lim 00]

Why a nonlinear model

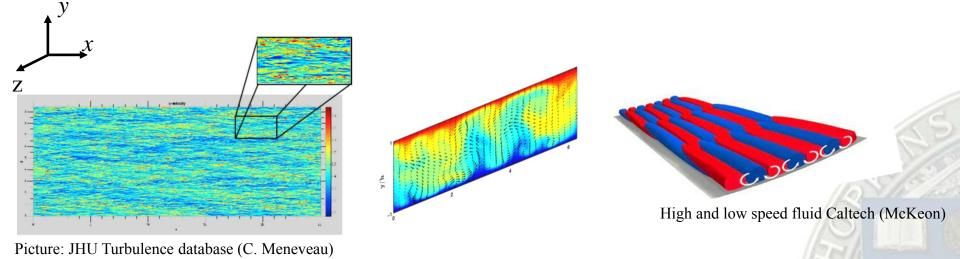
- LNS do not capture change in profile from laminar to turbulent
- Momentum redistribution comes from nonlinear interactions



Question of which nonlinearity?

A coherent structure based model

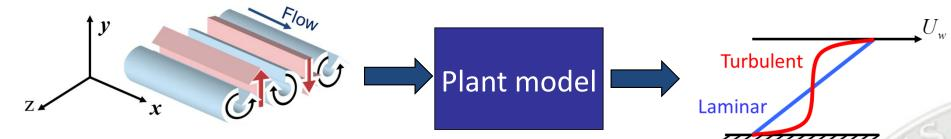
Ubiquity of streamwise (flow direction) elongated flow structures



- Streamwise constant disturbances show maximum growth in studies of the linearized Navier Stokes
- Near wall dominated by elongated streaks/vortices [eg. Jiménez & Moin 1991, Hamilton et al. 1995, Waleffe 1997, Schoppa & Hussain 2002]
- Longer structures throughout the height of the channel [eg. Kim & Adrian 99, Morrison et al. 02, Guala et al. 06, Hutchins & Marusic 07 ...]

Streamwise coherent modeling framework

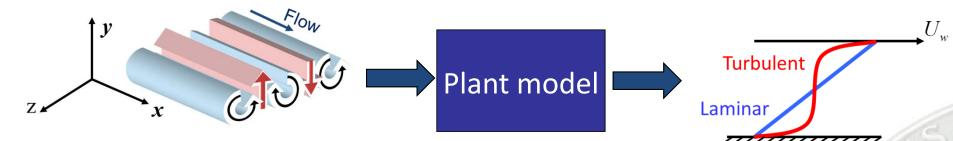
Model that connects these structural features to the velocity shape





Streamwise coherent modeling framework

Model that connects these structural features to the velocity shape



Decompose Navier Stokes:

Streamwise constant mean U + perturbation u

$$\mathbf{U}_{t} + \mathbf{U} \cdot \nabla \mathbf{U} + \nabla P - \frac{\Delta \mathbf{U}}{R} = -\langle \mathbf{u} \cdot \nabla \mathbf{u} \rangle \qquad \begin{array}{l} \text{Streamwise constant (2D/30)}\\ \text{mean flow dynamics} \end{array}$$
$$\mathbf{u}_{t} + \mathbf{U} \cdot \nabla \mathbf{u} + \mathbf{u} \cdot \nabla \mathbf{U} + \nabla p - \frac{\Delta \mathbf{u}}{R} = - \qquad \left(\mathbf{u} \cdot \nabla \mathbf{u} - \langle \mathbf{u} \cdot \nabla \mathbf{u} \rangle \right) \\ \text{Deturbation Derivation Numbers} \end{array}$$

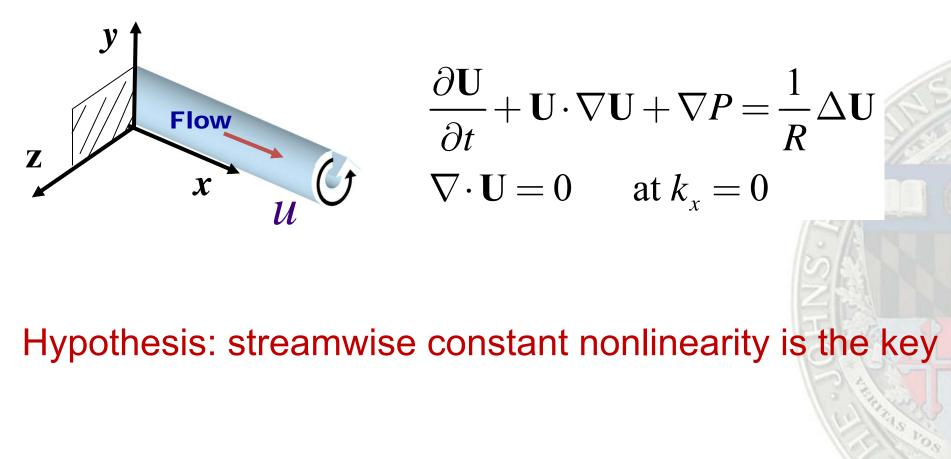
Perturbation-Perturbation Nonlinearity

 $\langle \cdot \rangle$ Denotes a streamwise average

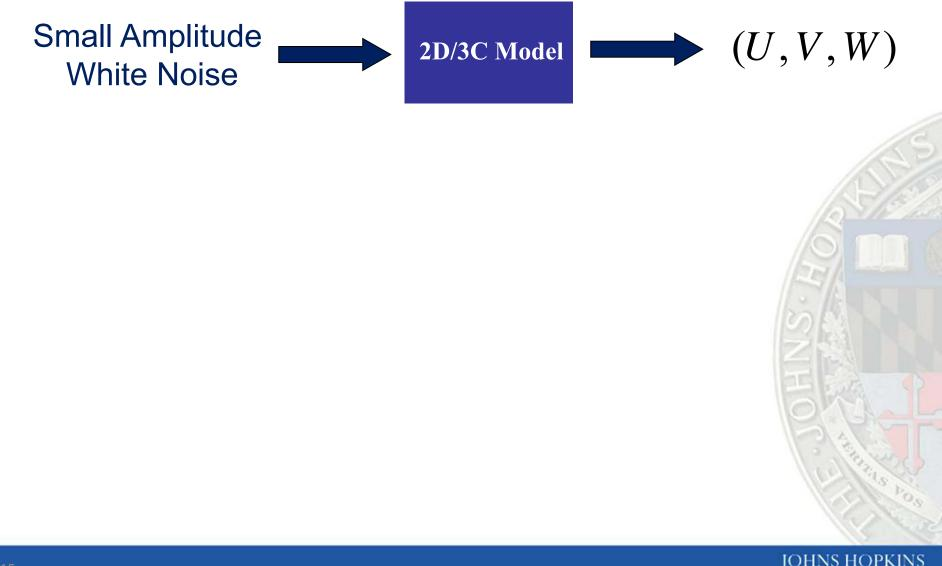
JOHNS HOPKINS U n i v e r s i t y

Isolating the mean flow dynamics

IDEA: MEAN flow is 2D, Use all 3 velocity components (3C), to capture 3D nature of turbulence.

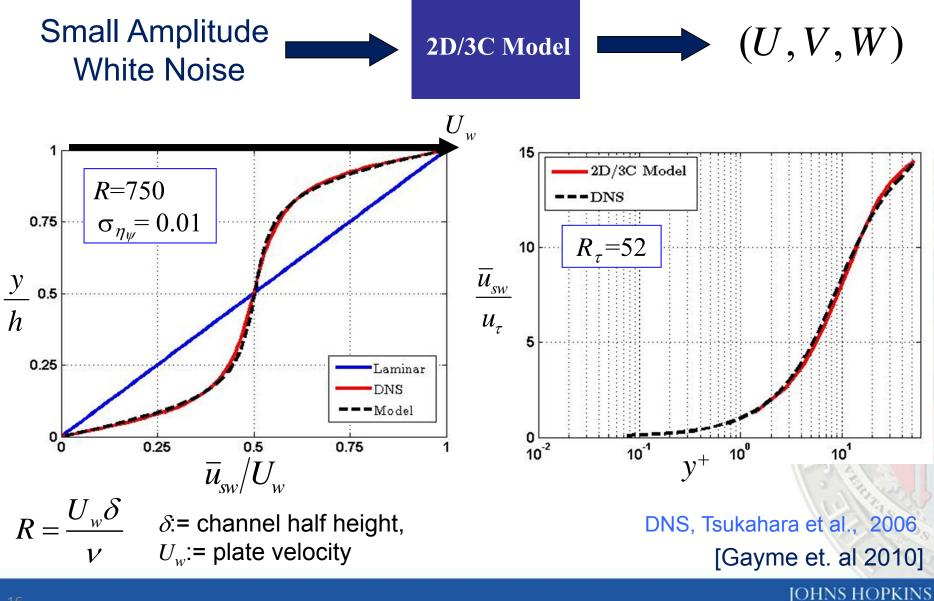


Probing the mean flow dynamics



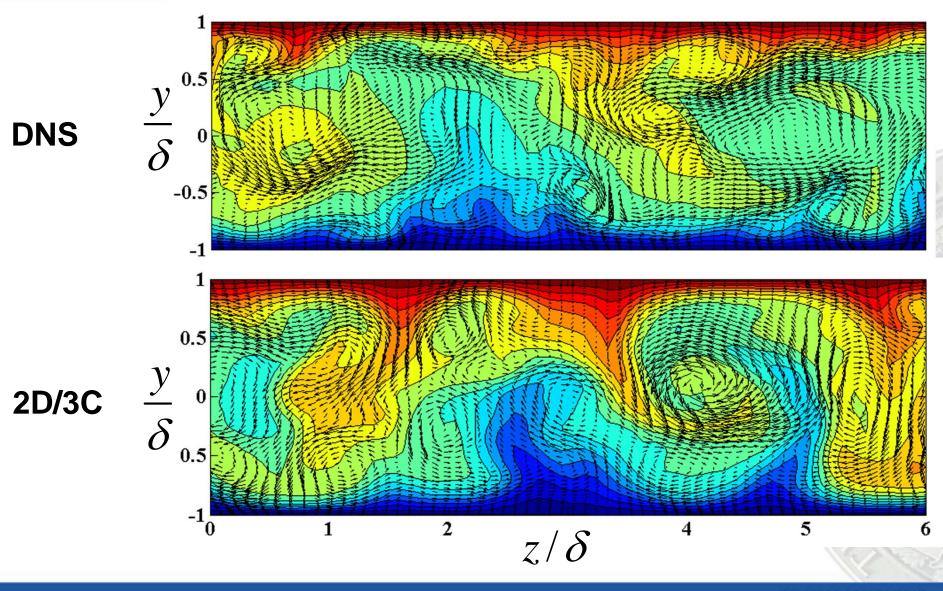
UNIVERSITY

Simulating the mean flow dynamics




UNIVERSITY

Flow field visualizations




Mean flow dynamics: Implications



 Supports the idea that streamwise constant model forms a reasonable mean flow



Mean flow dynamics: Implications




What does this mean about the model?

- 1. The momentum transfer mechanism is reproduced
- 2. The turbulence is not self-sustaining



Mean flow dynamics: Implications



What does this mean about the model?

- 1. The momentum transfer mechanism is reproduced
- 2. The turbulence is not self-sustaining

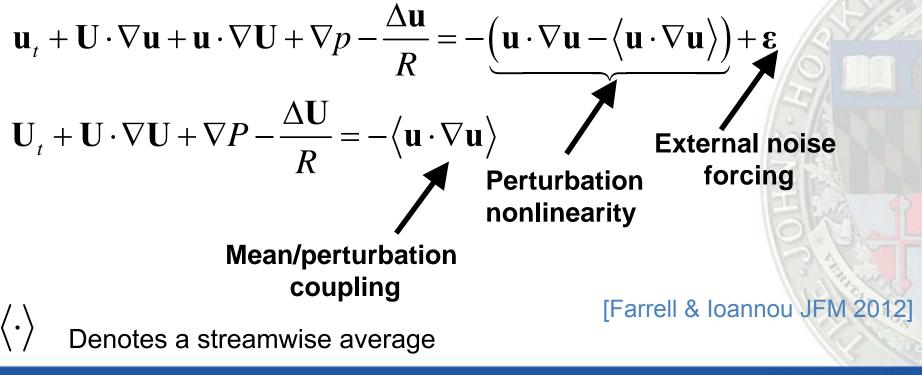
Quantitative reproduction of the mean velocity serves as a proof of concept but not the key point

Streamwise average decomposition of NS

Start with a streamwise constant mean \mathbf{U} + perturbation \mathbf{u} decomposition of Navier Stokes

 $\mathbf{u}(t) = (u, v, w)$ perturbation,

U(t) = (U, V, W) streamwise constant mean flow



RNL∞ model: A second order closure

Ergodic assumption along with stochastic perturbations of the form $f F \xi(t)$ where $\xi(t)$ is delta correlated The perturbation covariance evolves according to

$$C_t = A(\mathbf{U})C + CA^{\dagger}(\mathbf{U}) + f^2Q$$

Linear perturbation dynamics

 $\mathbf{U}_t = G(\mathbf{U}) + \mathcal{L}C$ Nonlinear streamwise constant (2D/3C) mean flow dynamics

 $C = \langle \mathbf{u}\mathbf{u}^{\dagger} \rangle, Q = FF^{\dagger}$ and $\mathcal{L}C$ are streamwise Reynolds stresses

A second order closure of the dynamics of the statistical state

Restricted nonlinear (RNL) model

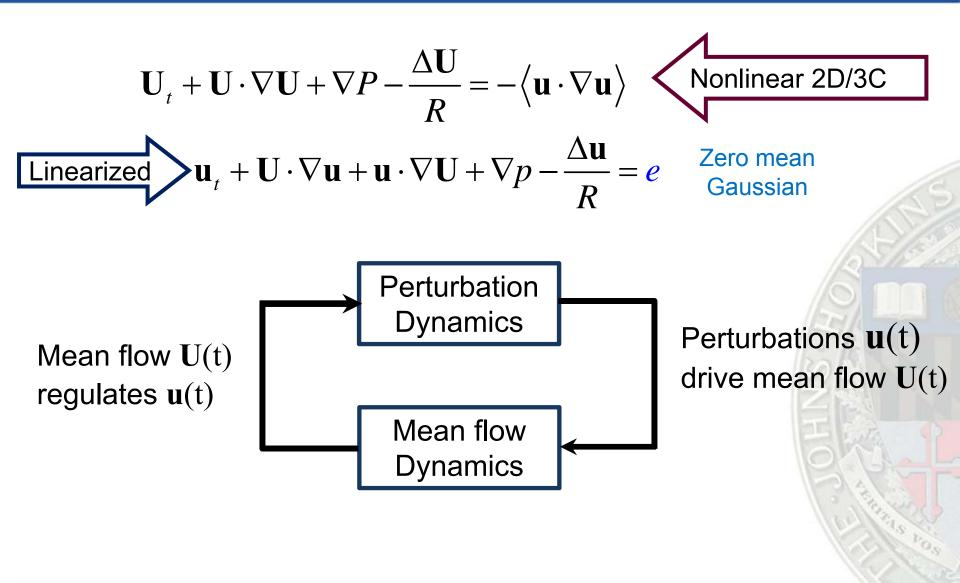
- Computationally tractable approximation of covariance
- Represents the statistical state dynamics of one member of the infinite ensemble
- Analogous to DNS being a single realization of Navier Stokes

$$\mathbf{U}_{t} + \mathbf{U} \cdot \nabla \mathbf{U} + \nabla P - \frac{\Delta \mathbf{U}}{R} = -\langle \mathbf{u} \cdot \nabla \mathbf{u} \rangle$$
$$\mathbf{u}_{t} + \mathbf{U} \cdot \nabla \mathbf{u} + \mathbf{u} \cdot \nabla \mathbf{U} + \nabla p - \frac{\Delta \mathbf{u}}{R} = e$$
Depends on the instantaneous $U(y, z, t)$
$$\mathbf{U}(t) = (U, V, W)$$
Streamwise constant mean flow

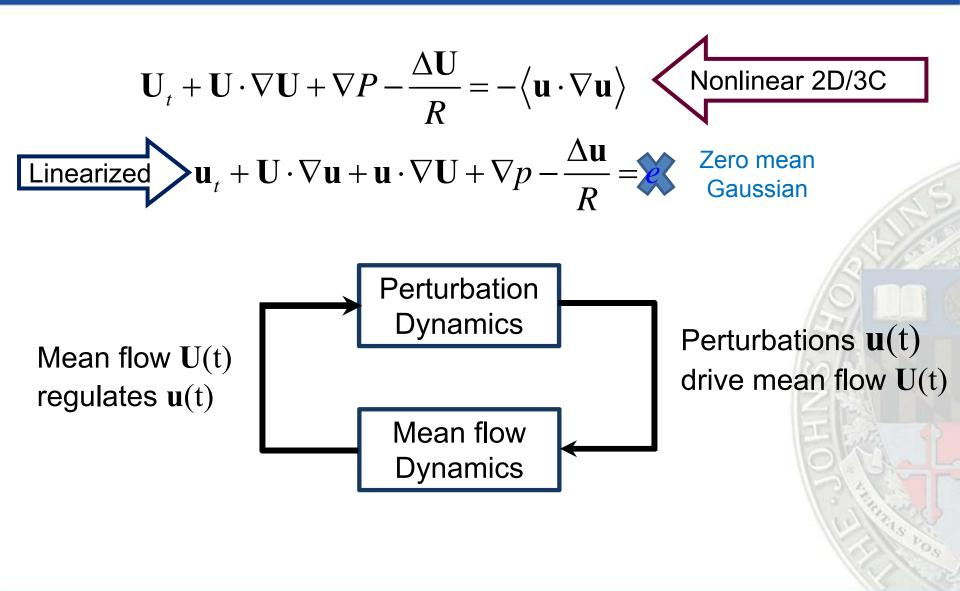
 $\mathbf{u}(t) = (u, v, w)$ Streamwise varying perturbations about the mean flow

 $\langle \cdot \rangle$ Denotes a streamwise average

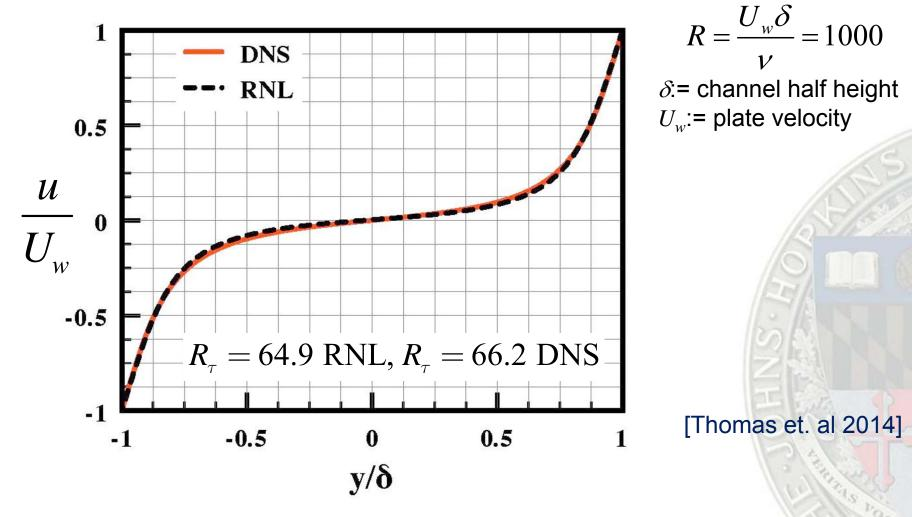
Restricted nonlinear (RNL) model



Restricted nonlinear (RNL) model

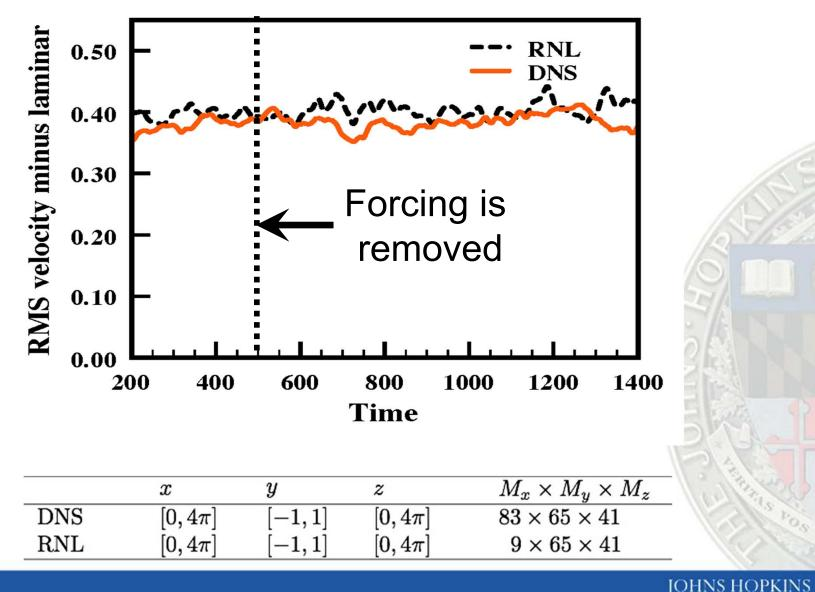


Mean velocity profile – low Reynolds number

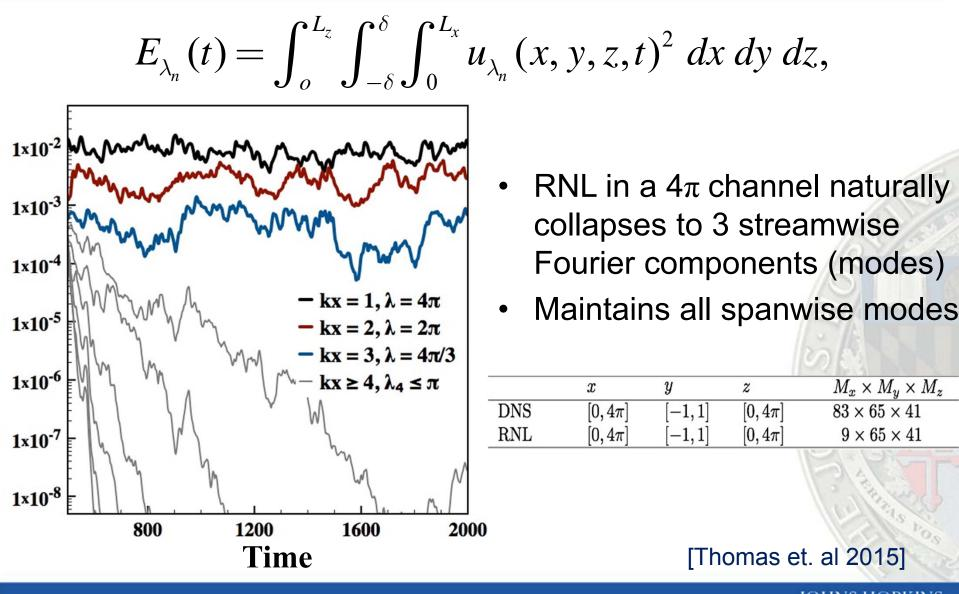


DNS Gibson 2012

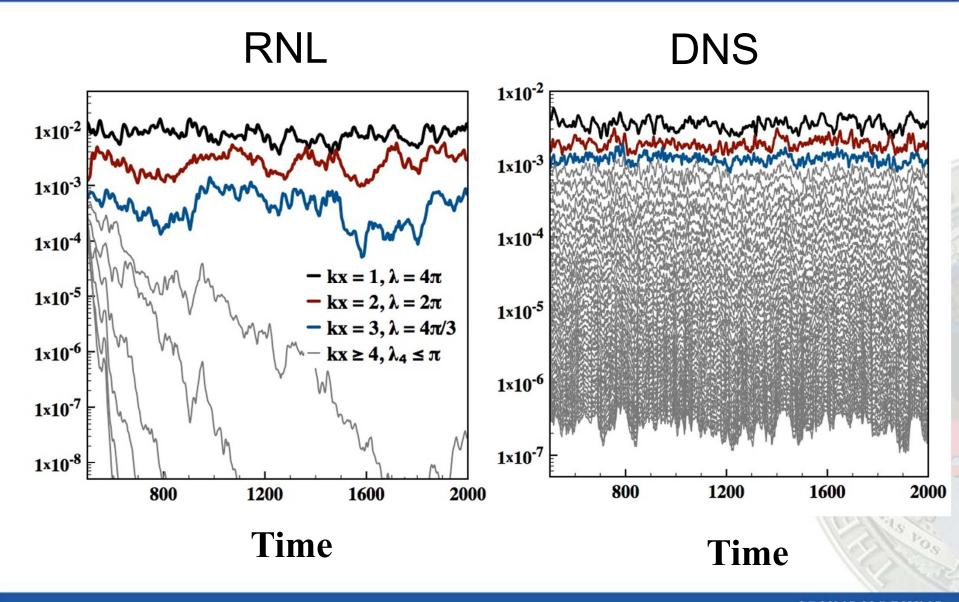
Self sustaining turbulence



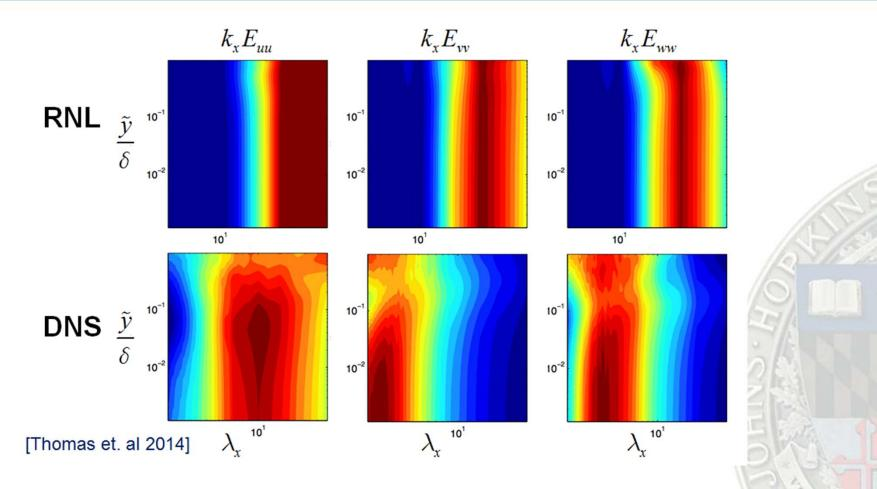
RNL as a minimal model



RNL as a minimal model: $E_{\lambda_n}(t)$ comparison



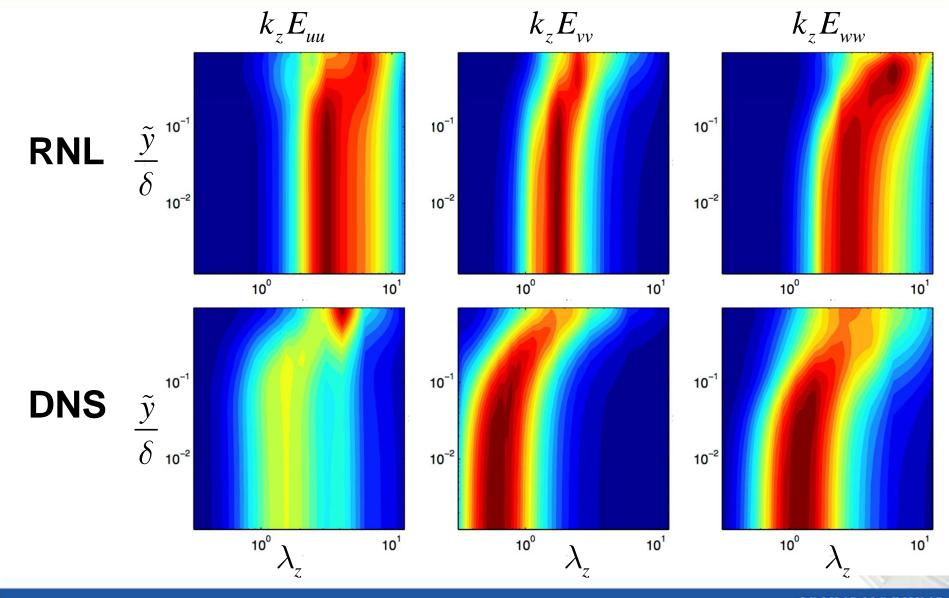
k_x premultiplied spectra(16 π channel)



Collapse to the longest wavelength structures

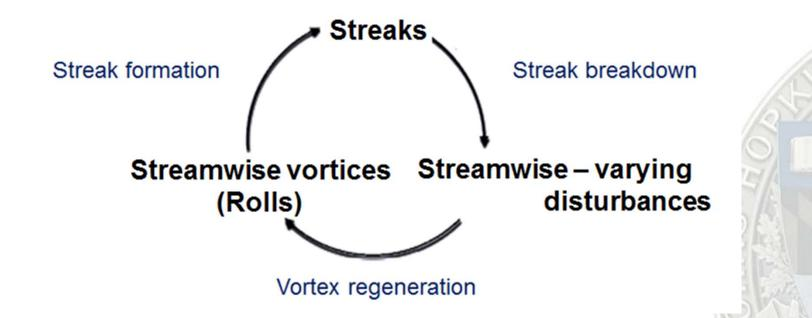


k_z premultiplied spectra(16 π channel)



Approach: Isolate the key physics

- 1. Momentum transfer leading to turbulent mean velocity profile
- 2. The dynamics that maintain the turbulent state



Rolls/streaks are critical to transition and turbulence

[e.g., Kim et al. 1971, Jiménez & Moin 1991, Hamilton et al. 1995, Waleffe 1997, Jiménez & Pinelli 1999, Schoppa & Hussain 2002, Hall & Sherwin 2010 ...]

Isolating the critical flow structures

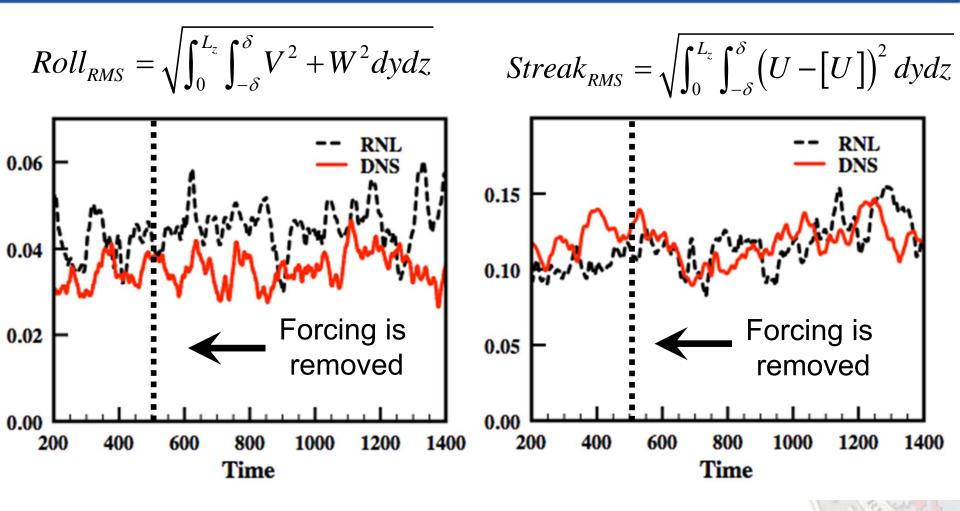
$$\frac{y}{\delta} \int_{-1}^{1} \int_{0}^{L_{z}} \int_{-\delta}^{\lambda} \left(U - [U]\right)^{2} dy dz$$

$$Streak_{RMS} = \sqrt{U_{s}^{2}} = \sqrt{\int_{0}^{L_{z}} \int_{-\delta}^{\delta} \left(U - [U]\right)^{2} dy dz}$$

$$Roll_{RMS} = \sqrt{\int_{0}^{L_{z}} \int_{-\delta}^{\delta} V^{2} + W^{2} dy dz}$$

[U]: spanwise average

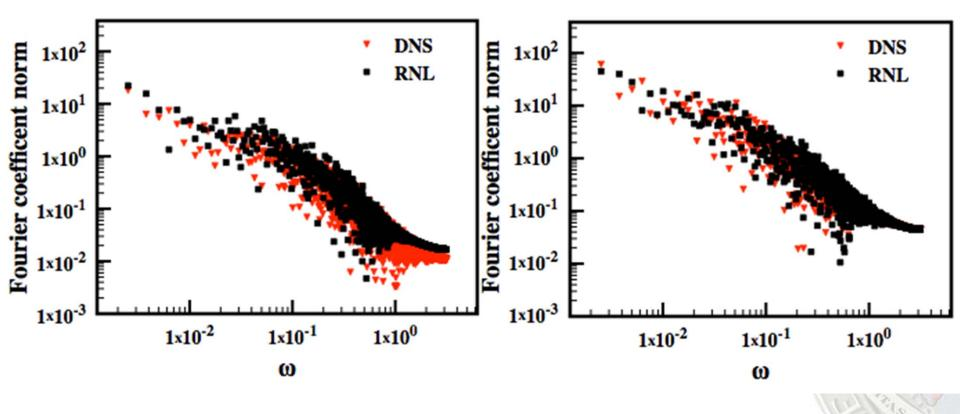
Structural features of the flow



Temporal spectra of the rolls and streaks

$$Roll_{RMS} = \sqrt{\int_0^{L_z} \int_{-\delta}^{\delta} V^2 + W^2 dy dz}$$

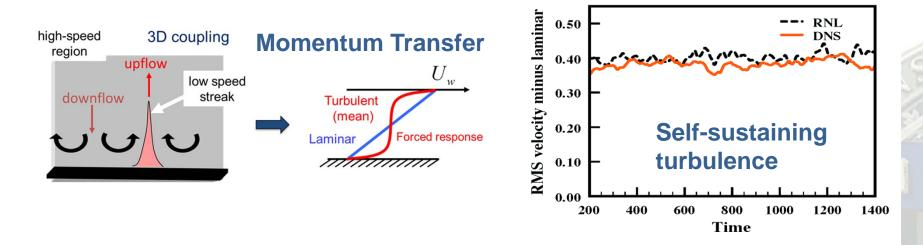
$$Streak_{RMS} = \sqrt{\int_{0}^{L_{z}} \int_{-\delta}^{\delta} (U - [U])^{2} \, dy dz}$$



[Thomas et. al 2014]

Summary

 At low Reynolds numbers we have reproduced both phenomena of interest



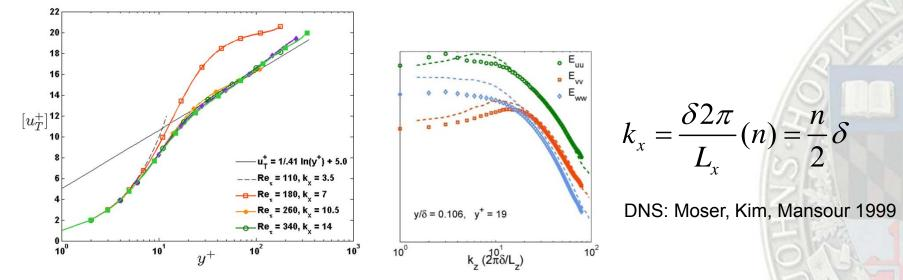
 Demonstrated spatial and temporal properties of key structures in the SSP (rolls and streaks) are consistent with DNS

Conclusions

- RNL∞ provides a new theoretical framework for direct analysis of the dynamics of the statistical state of wall turbulence
- RNL naturally collapses to a 'minimal' model of turbulence supported by small number of streamwise modes
- RNL turbulence can be maintained by a single streamwise varying mode interacting with the mean flow
 - truncated system can be used to isolate important flow mechanisms
- Key: know what you want/expect from the model and understand its limitations
 - Ongoing work to test conclusions of RNL based analysis in DNS and experiments
 - Quantifying the unmodeled effects, e.g. Large deviation theory

Moving toward higher Reynolds numbers


- Engineered systems operate at high Reynolds numbers
- Need to verify that the model continues to perform as intended as the Reynolds number increases
- Results at moderate Reynolds numbers are promising



[Bretheim, Meneveau & Gayme 2015]

Currently looking at LES models to push Re further

Questions!



- Thanks to John Gibson's for his Channelflow codes
- Thanks to Prof. P. Moin, Prof. S. Lele, and the 2012 Stanford CTR Summer program
- Special thanks to Prof. J. Jimenez (and the Multiflow project of the ERC) for his support, suggestions as well as many fruitful and spirited discussions.

